Sustainable Water Integrated Management (SWIM) -Support Mechanism



Project funded by the European Union

Water is too precious to waste The EU funded SWIM-SM: developing capacity for Sustainable and Integrated Wastewater Treatment and Reuse

Online Course on Natural Treatment Systems: Operation & Maintenance of Constructed Wetlands

Operation and maintenance of constructed wetlands

dr.ir. D.P.L. Rousseau





Contents

- 1. Standard O&M tasks and frequency
- 2. Particular O&M problems and troubleshooting
- 3. Monitoring and record keeping



Basic maintenance

'natural', low-tech systems \rightarrow require low but adequate maintenance

Vymazal (1998) recommends checking larger systems (> 500 PE) on a daily basis, including:

- pretreatment units
- inlet structures
- outlet structures

If maintenance ignored:

- uneven flow distribution
- local overloading
- deterioration of treatment efficiency in the long term



Basic maintenance

Kadlec & Knight (1996) recommend: Daily monitoring and adjustment of:

- flows
- water levels
- water quality
- biological parameters

Less frequent:

- repair of pumps, dikes and control structures
- vegetation management
- removal of solids
- cover estimates and observations on plant growth



To harvest or not to harvest?

Advantages of harvesting:

nutrient export

• prevention of thick layers of dead material with stagnant water which are ideal pest breeding places

Advantages of not harvesting:

- creation of an insulating layer of dead plant material
- provision of a detritus layer that can adsorb trace metals
- provision of a carbon source for denitrification
- no alteration of the ecological functioning of wetlands

Recommendation: harvest every 2-3 years (in winter when applicable) in temperate climates; when biomass can be used and/or in warmer climates , the frequency of harvesting can be increased





Example of 1000 PE VF CW







Example of 1000 PE VF CW

Task	Frequency	Duration	Total (h year ⁻¹)
Gate operation, control of siphons	2 / week	5 min	9
Preliminary treatment: bar screen	1 / week	10 min	9
General inspection of filters and weed control	1 / week	15 min	13
On-going operational records	1 / week	20 min	18
Vegetation cutting on dikes and surroundings	6 / year	8 hours	48
Check-up and cleaning of the distribution system	2 / year	3 hours	6
Cleaning of the manholes	2 / year	1.5 hours	3
Cutting and disposal of reeds	1 / year	80 hours	80
Extraction of sludge	1 / 10 years	60 hours	6
TOTAL			192

From Liénard et al (2004)




O&M problems

Possible causes:

- 1. Improper design or not properly built
- 2. Poor maintenance: faulty instructions to the owners, forgetfulness of the owners, erroneous view that natural systems can manage themselves
 - \rightarrow "build-and-forget" solution
 - \rightarrow excessive accumulation of solids
 - \rightarrow Clogging
 - \rightarrow Mosquitoes
 - \rightarrow Odor nuisance



Design flaws – black box problem



R. Gearheart: "Basically, all we know is that they (=CW) work ... But if you want to be able to say, for example, what happens if you double the loading rate, we're not there yet. We can't model it."



Construction flaws

too fine sand





wrong L/W ratio

Lack of maintenance



excessive sludge accumulation due to organic overloading





Examples



> 6 DWF



COPASAC[™] (screening)



STORM REED BED (HSSF type)

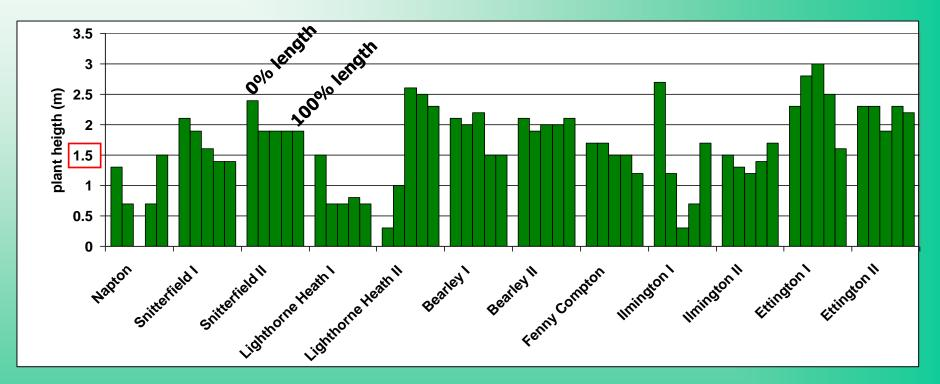






TERTIARY REED BED (HSSF type)

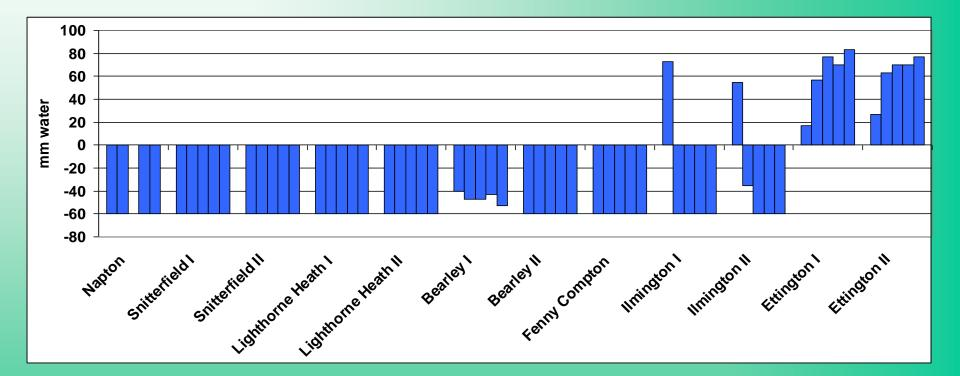
2. Problems Example: Stormwater treatment wetlands



Inhibited reed growth (< 1.5m) indicates problems with water level and/or nutrient supply (normal height at least 2m).



2. Problems Example: Stormwater treatment wetlands



Aboveground water points to clogging.



Example: Survey of Tertiary treatment wetlands

- Problems with sludge deposition, inlet flow distributor problems, outlet collector problems, weed infestation, tree growth, above-ground flow
- Effluent consents still met, constructed wetlands are therefore called "very forgiving and abuse tolerant"
- Recommended to inspect at least once per month and more frequent if there are known problems
- Weeds should be removed at 6-month intervals, as is the case with saplings in order to avoid tree roots puncturing the liner
- < 2000 PE require only a few days maintenance per year.



Clogging

Influenced by:

- Loading rates of BOD and SS
- Hydraulic loading rates
- Particle size distribution of sand/gravel and wastewater particles

Major processes:

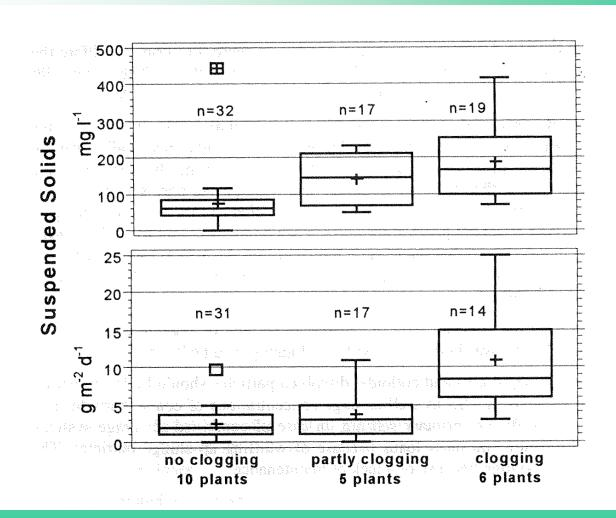
- Build-up of organic and inorganic solids in pockets
- Biofilm development

Measures:

- lower loading rates (pretreatment or larger surface area)
- Resting periods \rightarrow composting of organic solids



Clogging



Relation between suspended solids and clogging of VF CW (Winter and Goetz, 2002)





The mosquito problem

Inversely related with biodiversity and complexity of food web

Solutions:

- No above-ground flow (SSF wetlands)
- Pretreatment to reduce organic loading rate
- Temporary drying the beds will eradicate larvae
- Lower water depths \rightarrow higher stream velocity
- Open water areas support growth of predators (fish, invertebrates)
- Insecticides \rightarrow not sustainable, very expensive
- Biological control agents: Bacillus thuringiensis, Gambusia







Odor nuisance

Floating macrophyte ponds:

• Anaerobic conditions prevail \rightarrow odor (H₂S, ...)







Odor nuisance

Floating macrophyte ponds:

- Anaerobic conditions prevail \rightarrow odor (H₂S, ...)
- Provide supplemental aeration
- Restrict harvest to keep lagoon completely covered
- Locate pond at least 400 m away from nearest housing

Wetlands:

- Odor also due to anaerobic conditions
- Reduce oxygen demand (BOD, NH₄) by pretreatment
- Shallower basins promote aerobic conditions



3. Monitoring

Monitoring

Recommended parameters	Recommended sample locations	Minimum sample frequency
Inflow and outflow water quality temperature, DO, pH, EC, BOD ₅ , TSS, Cl ⁻ and SO ₄ (every system) NOx, NH ₄ , TKN, TP (as required by permits) metals, organics, toxicity (as required by permits)	Inflow(s) and outflow(s)	a. Weekly b. Monthly c. Quarterly
Flow	Inflow(s) and outflow(s)	Daily
Rainfall	Adjacent to wetland	Daily
Water stage	Within wetland	Daily
Plant cover for dominant species	Near inflow, near wetland centre, near outflow	Annually



References

 Kadlec, R.H. and R.L. Knight (1996). Treatment wetlands. CRC Press, Boca Raton, FL, USA. – A new edition will come out in 2007 or 2008.
Liénard A., Boutin C., Molle P., Racault Y., Brissaud F. and Picot B. (2004). Constructed wetlands and waste stabilization ponds for municipal wastewater treatment in France: comparison of performance and maintenance operations in terms of durability and reliability. Proceedings of the joint 9th IWA International Conference on Wetland Systems for Water Pollution Control and 6th International Conference on Waste Stabilization Ponds, Avignon, France, 13-23.

Vymazal J. (1998). Czech Republic. In: Constructed wetlands for wastewater treatment in Europe, J. Vymazal., H. Brix, P.F. Cooper, M.B. Green and R. Haberl (Eds), Backhuys Publishers, Leiden, The Netherlands, pp. 95-121.

